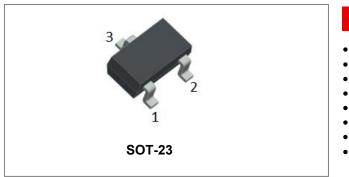


SMBD001030

Technical Data Data Sheet N1963, Rev. A



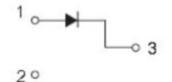
SMBD001030 SCHOTTKY RECTIFIER



Features

- Schottky Barrier Chip
- Extremely Low Minority Carrier Lifetime
- Very Low Capacitance
- Low Reverse Leakage
- High-efficiency
- This is a Pb Free Device
- All SMC parts are traceable to the wafer lot
- Additional testing can be offered upon request

Schematic & Pin Configuration



Mechanical Characteristics

- Case: SOT-23, Molded Plastic
- Terminals: Plated leads Solderable per MIL-STD-202, Method 208
- Mounting Position: Any
- Weight: 0.008g

Maximum Ratings and Electrical Characteristics@T_A=25°C unless otherwise specified

Characteristic	Symbol	Value	Units
Peak Reverse Voltage	V _R	30	V
Average Rectified Output Current	lf(AV)	0.01	Α
Forward Voltage $@I_F = 10mA, T_A = 25^{\circ}C$ $@I_F = 10mA, T_A = 125^{\circ}C$	V _{FM}	0.70 0.45	V
Peak Reverse Current @ VR=25V,T _A = 25°C	I _{RM}	0.2	μ A
Total Device Dissipation @ TA = 25°C	PF	200	mW
Total Capacitance (VR = 15 V, f = 1.0 MHz)	СТ	2	pF
Operating Junction Temperature Range	TJ	-55 to +125	°C
Storage Temperature Range	T _{STG}	-55 to +150	°C

http://www.smc-diodes.com - sales@ smc-diodes.com •



Technical Data Data Sheet N1963, Rev. A

SMBD001030

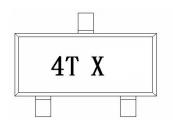


Ordering Information

Device	Package	Shipping
SMBD001030	SOT-23 (Pb-Free)	3000pcs / reel

For information on tape and reel specifications, including part orientation and tape sizes, please refer to our tape and reel packaging specification.

Marking Diagram



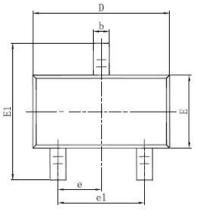
Where X is Date Code

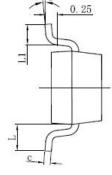
4T = Marking code

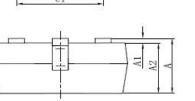
Cautions: Molding resin Epoxy resin UL:94V-0

Inches

Mechanical Dimensions SOT-23



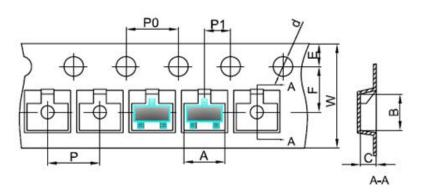




SYMBOL	MIN.	MAX.	MIN.	MAX.
A	0.890	1.150	0.035	0.045
A1	0.000	0.100	0.000	0.004
A2	0.900	1.050	0.035	0.041
b	0.300	0.500	0.012	0.020
с	0.076	0.170	0.003	0.007
D	2.650	3.050	0.104	0.120
E	1.190	1.400	0.047	0.055
E1	2.100	2.550	0.083	0.100
е	0.950 TYP.		0.037 TYP.	
e1	1.780	2.050	0.070	0.081
L	0.550 REF.		0.022 REF.	
L1	0.300	0.500	0.012	0.020
θ	0°	8°	0°	8°

Millimeters

Carrier Tape Specification SOT-23



SYMBOL	Millimeters		
STINIBUL	Min.	Max.	
Α	3.05	3.25	
В	2.67	2.87	
C	1.12	1.32	
d	1.40	1.60	
E	1.65	1.85	
F	3.40	3.60	
Р	3.90	4.10	
P0	3.90	4.10	
P1	1.90	2.10	
W	7.90	8.30	

China - Germany - Korea - Singapore - United States http://www.smc-diodes.com - sales@ smc-diodes.com -



Technical Data Data Sheet N1963, Rev. A

SMBD001030



DISCLAIMER:

1- The information given herein, including the specifications and dimensions, is subject to change without prior notice to improve product characteristics. Before ordering, purchasers are advised to contact the SMC Diode Solutions sales department for the latest version of the datasheet(s).

2- In cases where extremely high reliability is required (such as use in nuclear power control, aerospace and aviation, traffic equipment, medical equipment, and safety equipment), safety should be ensured by using semiconductor devices that feature assured safety or by means of users' fail-safe precautions or other arrangement.

3- In no event shall SMC Diode Solutions be liable for any damages that may result from an accident or any other cause during operation of the user's units according to the datasheet(s). SMC Diode Solution assumes no responsibility for any intellectual property claims or any other problems that may result from applications of information, products or circuits described in the datasheets.
4- In no event shall SMC Diode Solutions be liable for any failure in a semiconductor device or any secondary damage resulting from use at a value exceeding the absolute maximum rating.

5- No license is granted by the datasheet(s) under any patents or other rights of any third party or SMC Diode Solutions.
6- The datasheet(s) may not be reproduced or duplicated, in any form, in whole or part, without the expressed written permission of SMC Diode Solutions.

7- The products (technologies) described in the datasheet(s) are not to be provided to any party whose purpose in their application will hinder maintenance of international peace and safety nor are they to be applied to that purpose by their direct purchasers or any third party. When exporting these products (technologies), the necessary procedures are to be taken in accordance with related laws and regulations..

http://www.smc-diodes.com - sales@ smc-diodes.com •